Annual Results Presentation

Year ended 30 June 2023

FY 2023



Deputy CEOBen Jacklin

CFORobin Alfonso



CMA market review of veterinary services for household pets in the UK

CMA's different approaches:

	Market Review	Market Study	Market Investigation	
Time Period	No legal time frame		18 months	
	Findings expected early 2024	12 months		
Status	Voluntary	Mandatory	Mandatory	

- Voluntary review under section 5 of the Enterprise Act 2002
- Industry wide, not specifically aimed at CVS
- We and our colleagues will support the CMA review. We have appointed a magic circle law firm to advise us
- CMA have indicated that they will announce their findings in early 2024
- The CMA have used voluntary market reviews in other sectors to better understand those sectors
- We will meet with the CMA over the coming weeks to provide information to them to help them better understand the market

Agenda

1 Introduction

2

Financial Review 3

Strategic and Operational Update 4

Outlook





Introduction 5

We have a clear strategy and focus of providing the best possible care to animals and are tracking well against our six strategic targets

Ambition

- 1 Organic revenue growth of 4% 8% per annum
- Margin expansion through investment Adjusted EBITDA margins 19% to 23%
- Investment in practice facilities, clinical equipment and technology to deliver organic growth
- **Acquisitions** subject to disciplined criteria for returns and earnings accretion
- Organic operating cash conversion of > 70% for the full year
- **Leverage** remaining < 2.0x

FY 2023 Performance

- 7.3% Like-for-like sales growth
- 20.0% Adjusted EBITDA margin
- **£45.7m** Invested in Capex to improve practice and clinical facilities, improve technology, support the retention and recruitment of vets and ultimately to deliver great clinical care
- **11** Acquisitions completed in the financial year for combined consideration of £54.6m
- **70.0%** for the full year
- **0.73x** Leverage as at 30 June 2023

Our clear strategy for growth remains unchanged...



Our purpose

To give the best possible care to animals



Our vision

To be the veterinary company people most want to work for

Four strategic pillars...

1. We recommend and provide the best clinical care every time

2. We are a great place to work and have a career

3. We provide great facilities and equipment

4. We take our responsibilities seriously

Organic growth

- High-quality end-to-end care
- Recruitment, retention and development of our highly skilled clinicians



Supported by

- Investment in our practice facilities
- Investment in our clinical equipment
- Investment in technology



Augmented by inorganic growth

- · Investment in accretive acquisitions
- Greenfield investment in areas where client demand is currently under-served

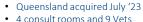
We continue to make accretive acquisitions in the UK and have entered the Australian Veterinary Services Market

- Entry into the Australian Veterinary Services Market in July 2023 with five completed acquisitions year to date and a further two where contracts have been exchanged
- Two further acquisitions in the UK completed in September 2023, with a further one where contracts have been exchanged
- UK acquisitions following briefing papers submitted to the CMA prior to their announcement of the market review
- Responses from the CMA to our briefing papers received after the announcement of their market review leaving us free to complete these acquisitions
- Total consideration for acquisition year to date of £30.4m











Warner Vets

• Queensland acquired July '23

• 4 consult rooms and 4 Vets



Brunker Road Vets

• New South Wales acquired August '23

• 6 consult rooms and 10 Vets



North Road Vets

 Melbourne acquired August '23

2 consult rooms and 9 Vets



Happy Pets Vets

Queensland acquired Aug '23

2 consult rooms and 5 Vets





Bridge Vets

 Wroxham acquired Septembe '23

· 4 consult rooms and 7 Vets



Masefield Vets

• Malvern acquired September '23

2 consult rooms and 3 Vets

The Australian market is attractive with relatively low levels of corporate consolidation, favourable market dynamics and strong similarities with the UK

- Significant potential opportunity for CVS to build scale with only two major established competitors, VetPartners and Greencross collectively owning c.11% of the market
- Similar characteristics to the UK
 - Increasing pet population
 - Humanisation of pets
 - High standards of clinical care
- Strong pipeline of opportunities with focus on major urban areas
- Established Australian-based senior management team with extensive experience
- Returns are in line with our disciplined approach to capital deployment

c.£3bn

Market size, veterinary services

c.3,500

Practices

15%

Corporate Consolidation



Veterinary practice distribution Australia, 2022







Financial Summary

	FY 2023	FY 2022	Variance
Revenue	£608.3m	£554.2m	+9.8%
Like-for-like sales growth ¹	+7.3%	+8.0%	-0.7ppts
Adjusted EBITDA ¹	£121.4m	£107.4m	+13.0%
Adjusted EBITDA Margin ¹	20.0%	19.4%	+0.6ppts
Operating cash conversion	70.0%	65.1%	+4.9ppts
Free cash flow	£62.9m	£52.3m	+£10.6m
Net bank borrowings	£74.0m	£36.0m	+£38.0m
Leverage ¹	0.73x	0.40x	+0.33x
Adjusted EPS ¹	96.0p	85.8p	+10.2p
Capital expenditure	£45.7m	£24.5m	+£21.2m
Consideration for acquisitions ²	£54.6m	£8.4m	+£46.2m
Final dividend	7.5p	7.0p	+0.5p

- Strong +7.3% like-for-like sales growth from our focus on high-quality clinical care, within our 4% 8% ambition
- Adjusted EBITDA growth of +13.0% despite inflationary cost pressures
- Operating cash conversion in line with our ambition of 70%
- Good operating cash generation and free cash flow has enabled us to increase investment for future growth whilst maintaining leverage below 2.0x at 0.73x
- Capital expenditure increased in line with our growth ambitions and commitment to invest between £30m -£50m per annum
- 11 UK acquisitions completed in the period for consideration of £54.6m. Expansion into the Australian market in July 2023 in line with our ambition to enter a new market

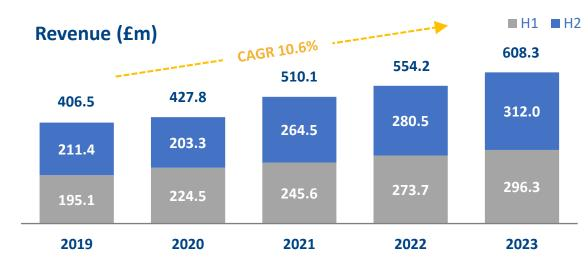
Revenue growth demonstrates continued delivery of high-quality care...

Continued revenue growth

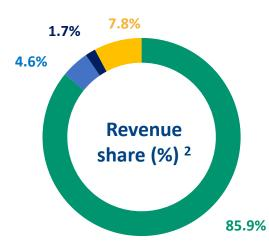
- FY 2023 revenue of £608.3m up 9.8% from £554.2m
- Strong LFL sales growth of +7.3% (FY 2022: +8.0%) which is at the upper end of our ambition as set out at the Capital Markets Day

Underlying growth across all divisions

- Veterinary practice benefitting from:
 - Increased number of Vets and Nurses within the Group
 - Continued growth of Healthy Pet Club scheme to 489,000 members (FY 2022: 470,000)
 - Continued focus on high-quality clinical care
 - Investment in acquisitions
- Laboratories have increased volume of in-house analysers and diagnostic testing further supporting clinical care
- Crematoria continues its growth of the Direct Pet Cremation service
- Online Retail Business benefitted from increased website visits in the year







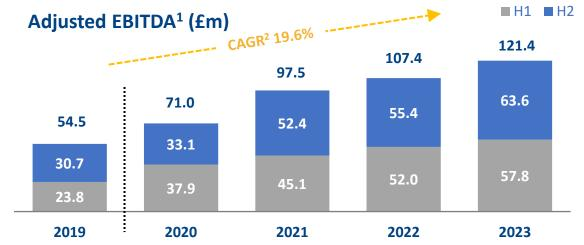
Note:

¹ Versus FY 2022

² Revenue percentages stated gross of intercompany elimination

Our continued investment in people, practice facilities and equipment underpins our growth in EBITDA

- FY 2023 revenue +9.8% to £608.3m main driver for EBITDA growth
- Adjusted EBITDA margin improvement of +0.6ppts to 20.0% (FY 2022: 19.4%) with continued focus on investing in property and facilities and our people
- Gross margin stated before clinical staff costs improved to 77.7% (FY 2022: 76.9%) benefitting from a change in mix
- Employment cost as a percentage of revenue increased to 51.4% (FY 2022: 50.4%)
 - additional investment to support our colleagues in the delivery of revenue growth, including in our support functions
 - the Group employed on average 6.5% more veterinary surgeons during the year
- Other costs as a percentage of revenue stable at 6.4% (FY 2022: 7.1%) with a significant increase in utility costs and continued investment in support functions offset by an increase in net Research and Development Expenditure Credit (RDEC) income





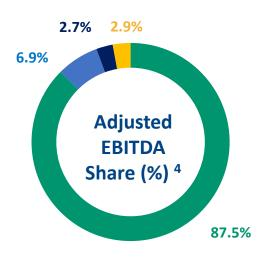
+7.2% +10.8% Veterinary Practices Laboratories

+5.9% +11.4%
Crematoria Online Retail Business



¹ 2019 based on pre IFRS 16 numbers

⁴ Divisional EBITDA growth before head office costs



² From 2020 post IFRS 16

³ Versus FY 2022

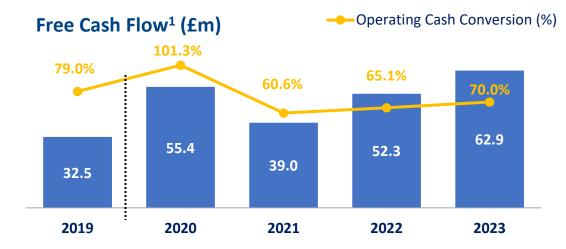
Continued improvement in Free cash flow underpins investment ambition...

Free Cash Generation

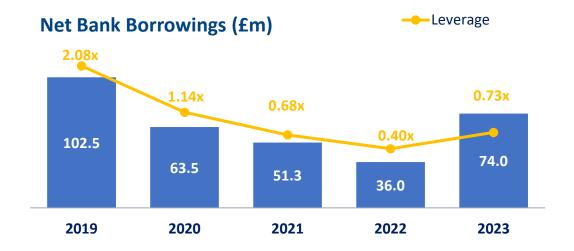
- Free cash flow increased to £62.9m benefitting from:
 - Adjusted EBITDA increase of £14.0m; partially offset by
 - Increased tax payments following an increase in profit before tax and an increase in corporation tax rate in April 23 to 25% (from 19%)
- Operating cash conversion in line with capital markets day ambition of 70%

Net Cash Flow

- Net cash outflow of £38.0m (FY 2022: £15.3m inflow) is after:
 - £54.6m (FY 2022: £20.8m) consideration for acquisitions / and other investments
 - £34.3m (FY 2022: £13.7m) investment capex
 - £5.0m (FY 2022 : £4.6m) dividend payment
- Net bank borrowings increased to £74.0m from £36.0m at FY22
- Leverage increased to 0.73x from 0.40x at FY22 following increased investment



¹ 2019 based on pre IFRS 16 numbers



Successful refinancing of bank facilities in February 2023 and growing free cash flow underpins opportunity for disciplined investment in growth

Committed facilities of Strong balance sheet + growing Operating cash conversion **£350m** to Feb 2027 **Growing Free Cash Flow** c70% free cash flow Leverage **0.73x Investment Capex UK and International M&A** Shareholder returns Investment opportunities + dividends c.£30m - £50m pa > £50m pa subject to timing **Progressive Dividend policy Disciplined Investment** Shareholder returns Disciplined approach Leverage < 2.0x **Progressive Dividend policy** IRR of > 10%



Strategic pillar 1 – We recommend and provide the best care every time

We continue to focus on providing access to the best possible care

- Use of diagnostics to help achieve better patient outcomes
- Investment in clinical research in conjunction with UK academics
- Engagement with RCVS
 - Support to RCVS knowledge
 - All CVS practices embrace the RCVS Practice Standards Scheme
- Healthy Pet Club membership scheme
 - Improved compliance with flea, worming and vaccinations
 - Discounts on other veterinary procedures and drugs
- We introduced nine pioneering clinical improvement projects to support colleagues in achieving outstanding levels of patient care
 - Dental radiography, Ear cytology, Endoscopy and endosurgery, Fine needle aspiration, Hypertension, Lameness investigation, Ophthalmology, Radiography and radiology and Ultrasound
- CVS's unique Clinical Leadership team supports each one of our practices in achieving the highest clinical standards and implements quality clinical improvements

Rosemullion Veterinary Hospital Recognised by RCVS for Outstanding work

"I'm exceptionally proud of our eighty colleagues for this achievement. We aim to offer the best possible care to animals and to do this we always strive to work to the highest standards. In addition we try to create a supportive team culture within the practice to make it a great place to work. So we are thrilled that our hard work over many months has now been recognised as 'outstanding' by the RCVS."

Susan Hawkins, Practice Manager at Rosemullion Vets



Strategic pillar 2 - We are a great place to work and have a career

We continue to invest in our people across a range of areas

- Salary reviews at least annually
- Commitment to always pay 3% above National Minimum Wage / National Living Wage
- Enhanced colleague reward and benefits in the past year
 - CVS Refresh
 - Health care cash plans
 - New Electric vehicle salary sacrifice scheme
 - New Exceptional health-related event leave
- Pastoral support vets
- SAYE share ownership scheme
- Access to clinical support in the consulting room
 - Vet Oracle
 - Access to over 300 clinical webinars through in-house technical library
 - Access to BSAVA clinical library

- Wellbeing support
- Work / Life balance. Majority of our small animal vets are not on call for evenings and weekends
- Clinicians remunerated through salary and a small in-practice bonus scheme which is driven by clinical outcomes and is not revenue based
 - No incentives for referring internally Vets have freedom to refer externally based on clinical need
- Leading Learning, Education and Development platform
 - Over 1,000 Apprenticeships
 - 269 courses available
 - Funding of between £1,000 to £2,600 per vet for CPD
- Career progression opportunities at both clinical and leadership level

Strategic and Operational update

Strategic pillar 2 - We are a great place to work and have a career (continued)

This focus on our people is helping us to continue to recruit more clinical colleagues:

- We employed +6.5% more vets on average compared to 2022
- We employed +8.4% more nurses on average compared to 2022

Our colleague satisfaction continues to improve:

- Our employee net promoter score increased to +14.6, up from +4.8 in 2022
- We introduced a zero-tolerance policy to protect colleagues from intrusive, offensive, violent, or aggressive behaviour
- We have introduced a dedicated Equity, Diversity and Inclusion course

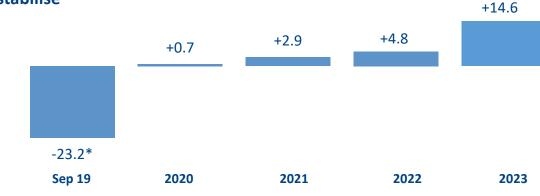
We continue to focus on developing our clinicians:

- Support to Universities through EMS placements
- We had our record year of graduate vet intake
- We have opened a new dedicated veterinary nurse training school

Our attrition is falling:

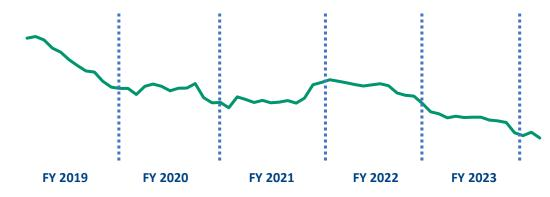
- Our focus of people is paying dividends with a 17% reduction in attrition in the year
- Our Director of Research conducted a study on why nurses leave their roles, based on data from 2021, which we subsequently implemented improvements from and have seen a fall in nurse attrition since this date





*First measured in September 2019

Attrition continues to improve



Strategic pillar 3 – We provide great facilities and equipment

£45.7m

21

FY23 Capex

Completed refurbishments and relocation projects

We see benefits of refurbishing and relocating our practices

- Improved clinical care
- Improved colleague retention
- Improved client experience

We plan to continue this investment

- Returns from 2022 and 2023 refurbishments in line with business cases
- Investment of £30m £50m in Capex in FY24
- Pipeline of investment opportunities is strong



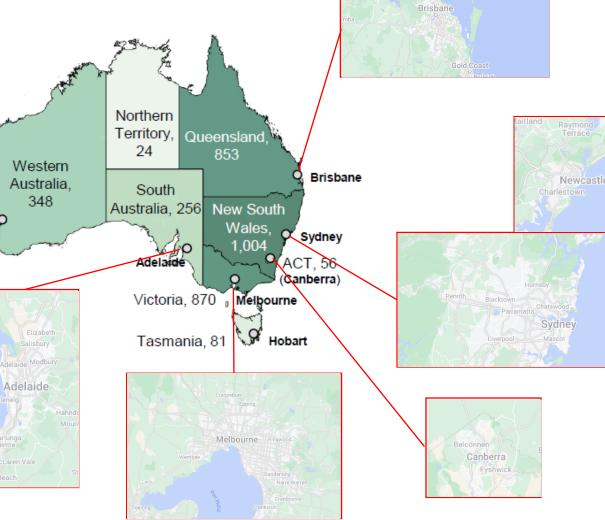
The pipeline in Australia is strong with an exciting opportunity ahead

- Low levels of consolidation, c15% with a long pipeline of accepted offers
- Practices we are focused on are of the highest quality
- Focused on metropolitan areas
- Favourable market dynamics and similarities with the UK
- We have an experienced in-country management team focused on acquisition and integration





- Completed five
- Exchanged / signed two
- Accepted offers 16
- Under evaluation 20

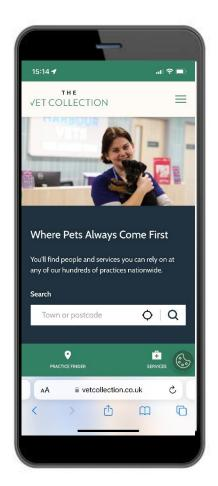


Strategic and Operational update

In August we launched the Vet Collection

- New client facing brand launched initially online
- Reconciles our national presence with local practice identities.
- Initial launch gives consumers the ability to:
 - Find a practice and register
 - See at a glance the clinical services we offer in a clear and standardised way
 - Read a selection of articles on conditions and what that means for their pet
 - Understand our range of services and products, e.g. Healthy Pet Club
- Future enhancements are planned to expand the website.

VET COLLECTION









4 Outlook



Outlook 23

CVS is in a strong position to deliver further growth

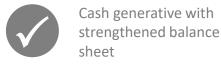
- Clear strategy for growth as outlined at the Capital Markets Day 2022
- New financial year has started well with trading year to date in line with market expectations
- Continued growth in number of vets employed
- Continued focus on providing great care to our clients and their animals
- We have already completed seven acquisitions in the UK and Australia in the current financial year for combined consideration of £30.4m
- Strong acquisition pipeline with continued focus on the UK and Australia
- Continued growth in Healthy Pet Club to 494,000 members at 31 August 2023
- Leverage remains less than 1x







Dedicated and passionate team of colleagues









CVS at a glance



Care at our Heart

- Our Environmental, Social and Governance (ESG) strategy, "Care at our Heart", is based on our care for animals, people and the environment
- Second stand-alone sustainability and ESG report published September 2023
- Six working groups focused on:
 - Energy and carbon
 - Waste
 - One Health
 - People development
 - Wellbeing
 - EDI





Appendix 3 27

Reconciliation of adjusted EBITDA (£m)	FY 2023	FY 2022	MVT	H1 2023
Adjusted EBITDA*	121.4	107.4	14.0	57.8
Adjusted for:				
Finance expense	(8.4)	(6.8)	(1.6)	(3.5)
Depreciation	(27.6)	(25.1)	(2.5)	(13.2)
Amortisation of intangible assets	(22.6)	(22.2)	(0.4)	(11.3)
Costs relating to business combinations	(6.6)	(4.9)	(1.7)	(1.8)
Exceptional items	(2.3)	(12.4)	10.1	
Profit before tax	53.9	36.0	17.9	28.0
Amortisation of intangible assets	22.6	22.2	0.4	11.3
Costs relating to business combinations	6.6	4.9	1.7	1.8
Exceptional items	2.3	12.4	(10.1)	
Adjusted profit before tax*	85.4	75.5	9.9	41.1
Tax on adjusted profit	(17.0)	(14.6)	(2.4)	(8.6)
Adjusted profit after tax	68.4	60.9	7.5	32.5
Weighted average number of shares (No.)	71,272,880	70,926,977	345,903	71,215,385
Adjusted earnings per share* (p)	96.0	85.8	10.2	45.6

^{*} Financial measures defined on page 29

Summary	FY 2023	FY 2022	MVT	H1 2023
Adjusted EBITDA*	121.4	107.4	14.0	57.8
Working Capital Movements	(10.9)	(14.0)	3.1	(12.2)
Capital Expenditure – Maintenance	(11.4)	(10.8)	(0.6)	(5.0)
Repayment of Right-of-use Liabilities	(14.1)	(12.7)	(1.4)	(6.5)
Operating Cash Flow	85.0	69.9	15.1	34.1
Operating Cash Conversion (%)	70.0%	65.1%	4.9ppts	59.0%
Taxation Paid	(14.9)	(11.2)	(3.7)	(7.2)
Net Interest Paid	(7.2)	(6.4)	(0.8)	(3.3)
Free Cash Flow	62.9	52.3	10.6	23.6
Capital Expenditure – Investment	(34.3)	(13.7)	(20.6)	(14.9)
Acquisitions/Other Investments – Investment	(54.6)	(20.8)	(33.8)	(24.4)
Contingent Consideration Payments ¹	(2.6)	(0.3)	(2.3)	(0.1)
Dividend	(5.0)	(4.6)	(0.4)	(5.0)
Other financing activities	(4.4)	2.4	(6.8)	(0.8)
Net (Outflow) / Inflow	(38.0)	15.3	(53.3)	(21.6)
Net Bank Borrowings*	(74.0)	(36.0)	(38.0)	(57.6)

^{1.} Contingent consideration has been included outside free cash flow

^{*} Financial measures defined on page 29

Definitions

Like-for-like sales shows revenue generated from like-for-like operations compared to the prior year, adjusted for the number of working days. For example, for a practice acquired in September 2021, revenue is included from September 2022 in the like-for-like calculations.

Adjusted EBITDA is profit before tax adjusted for net finance expense, depreciation, amortisation, costs relating to business combinations, and exceptional items.

Adjusted profit before tax is calculated as profit before amortisation, taxation, costs relating to business combinations, and exceptional items.

Adjusted earnings per share is calculated as adjusted profit before tax less applicable taxation divided by the weighted average number of Ordinary shares in issue in the year.

Leverage on a bank test basis is drawn bank debt less cash and cash equivalents, divided by adjusted EBITDA annualised for the effect of acquisitions, including costs relating to business combinations and excluding share option costs, prior to the adoption of IFRS 16.

Net bank borrowings is drawn bank debt less cash and cash equivalents.

Disclaimer

This presentation has been prepared by and is the sole responsibility of the directors of CVS Group plc (the "Company"). This presentation does not constitute a recommendation or advice regarding the shares of the Company nor a representation that any dealing in those shares is appropriate. The Company accepts no duty of care whatsoever to the reader of this presentation in respect of its contents and the Company is not acting in any fiduciary capacity. The information contained in the presentation has not been verified, nor does this presentation purport to be all-inclusive or to contain all the information that an investor may desire to have in evaluating whether or not to make an investment in the Company. No reliance may be placed for any purpose whatsoever on the information contained in this presentation and no warranty or representation is given by or on behalf of the Company nor its directors, employees, agents and advisers as to the accuracy or completeness of the information or opinions contained in this presentation and no liability is accepted by any of them for any such information or opinions, provided that nothing in this paragraph shall exclude liability for any representation or warranty made fraudulently. In all cases potential investors should conduct their own investigations and analysis concerning the risks associated with investing in shares in the Company, the business plans, the financial condition, assets and liabilities and business affairs of the Company, and the contents of this presentation. The information and opinions contained in this presentation are provided as at the date hereof.

This presentation may contain and the Company may make verbal statements containing "forward-looking statements" with respect to certain of the Company's plans and its current goals and expectations relating to its future financial condition, performance, strategic initiatives, objectives and results. Forward-looking statements sometimes use words such as "aim", "anticipate", "target", "expect", "estimate", "intend", "plan", "goal", "believe", "seek", "may", "could", "outlook" or other words of similar meaning. By their nature, all forward-looking statements involve risk and uncertainty because they relate to future events and circumstances which are beyond the control of the Company, including amongst other things, economic business conditions, market-related risks such as fluctuations in interest rates and exchange rates, the effect of competition, the effect of tax and other legislation in the jurisdictions in which the Company operates, the effect of volatility in the equity, capital and credit markets on the Company's profitability and ability to access capital and credit, the effect of operational risks and the loss of key personnel.

As a result, the actual future financial condition, performance and results of the Company may differ materially from the plans, goals and expectations set forth in any forward-looking statements. Any forward-looking statements made herein by or on behalf of the Company speak only as of the date they are made. Whilst the directors believe all such statements to have been fairly made on reasonable assumptions, there can be no guarantee that any of them are accurate or that all relevant considerations have been included in the directors' assumptions. Accordingly, no reliance whatsoever should be placed upon the accuracy of such statements, all of which are for illustrative purposes only, are based solely upon historic financial and other trends and information, including third party estimates and sources, and may be subject to further verification.

Except as required by applicable law or regulation, the Company expressly disclaims any obligation or undertaking to publish any updates or revisions to any forward-looking statements contained in this presentation to reflect any changes in the Company's expectations with regard thereto or any changes in events, conditions or circumstances on which any such statement is based. No statement in this presentation is intended to be a profit forecast, and no statement in this presentation should be interpreted to mean that earnings per share of the Company for the current or future financial years would necessarily match or exceed the historical published earnings per share of the Company.

Thank You



Owen Road, Diss, IP22 4ER
01379 644288 Company No. 06312831

